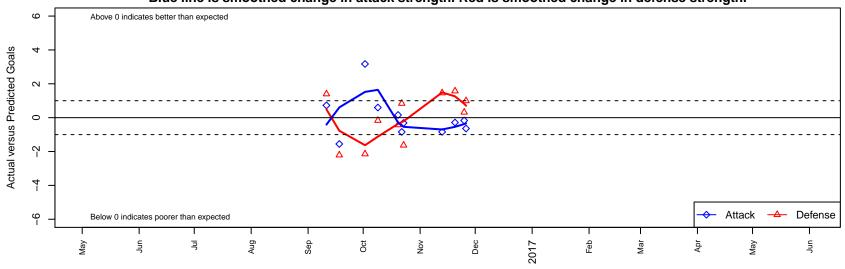
Burlingame Gold B99

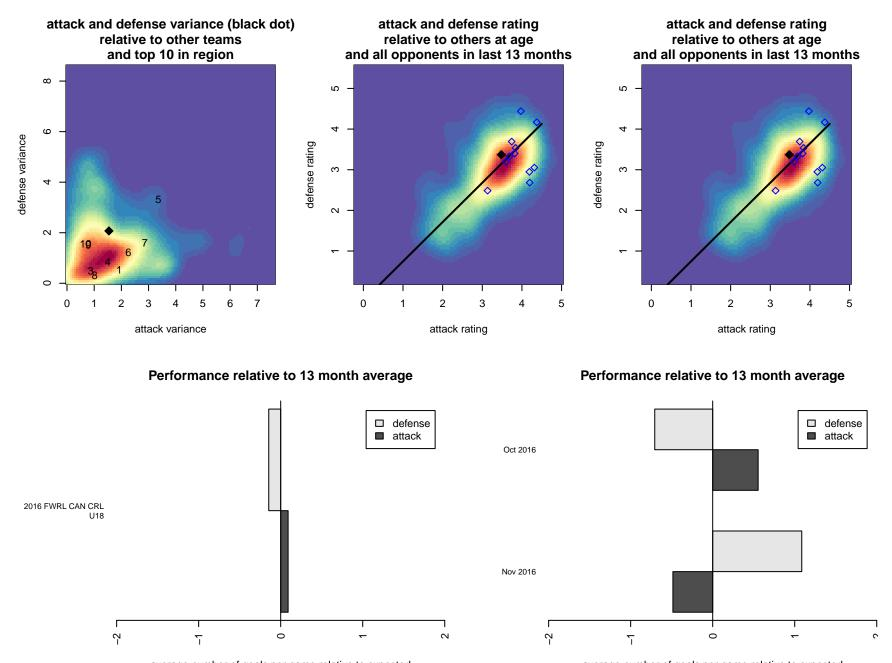
, CAN B99 total strength=1788 attack=32.45 defense=29.04 alt names used: BURLINGAME BSC 1999B GOLD Burlingame BSC 1999B Gold Venues played: 2016 FWRL CAN CRL U18 2016 Nomads Thanksgiving 1st Division U18

Burlingame Gold B99

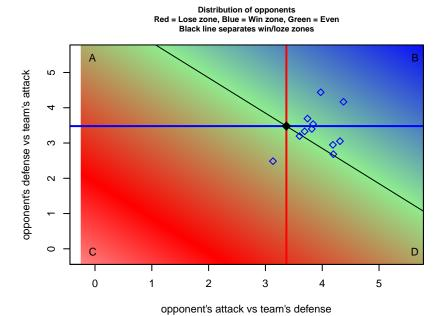
Dots are actual minus expected GF (blue circles) and GA (red triangles).

Blue line is smoothed change in attack strength. Red is smoothed change in defense strength.





average number of goals per game relative to expected average number of goals per game relative to expected



olot. A=Neither has attack advantage, B=Opponent has both attack and defense advantage, C=Opponent has both attack and defense disadvantage, D=Both have

ate	home		away		venue	pred.home	pred.av
5–11–26	West Coast FC B99	2	Burlingame Gold B99	0	2016 Nomads Thanksgiving 1st Division U1	2.99	0.64
5–11–25	Burlingame Gold B99	1	Avalanche FC Apex College Prep B99	1	2016 Nomads Thanksgiving 1st Division U1	1.17	1.32
5–11–20	Burlingame Gold B99	1	California Magic SC B99	0	2016 FWRL CAN CRL U18	1.29	1.57
5–11–13	Burlingame Gold B99	1	California Northstars B99	1	2016 FWRL CAN CRL U18	1.84	2.46
5–10–23	South San Francisco United Force B99	3	Burlingame Gold B99	1	2016 FWRL CAN CRL U18	1.37	1.31
5–10–22	Burlingame Gold B99	0	El Camino Real Salinas Pumas B99	1	2016 FWRL CAN CRL U18	0.84	1.84
5–10–20	Burlingame Gold B99	1	Santa Clara Sporting Green B99	2	2016 FWRL CAN CRL U18	0.84	1.57
5–10–09	Peninsula SC Galaxy Blue B99	2	Burlingame Gold B99	1	2016 FWRL CAN CRL U18	1.83	0.40
5–10–02	Burlingame Gold B99	6	Kings Country SC Atletico B99	3	2016 FWRL CAN CRL U18	2.83	0.85
5-09-18	Tecos Hayward SC Fire B99	5	Burlingame Gold B99	0	2016 FWRL CAN CRL U18	2.79	1.55
5-09-11	San Francisco Mission Green B99	1	Burlingame Gold B99	3	2016 FWRL CAN CRL U18	2.40	2.27